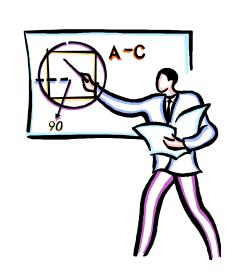


#### **Advanced Race Committee**



Keith Jacobs
US Sailing Certified Club Race Officer







#### **Topics**

- Race Committee Communications
- Setting a Mark
- Missing Mark
- Starting Penalties
- Change of Course
- For More Information





#### Race Committee Communications

- General Guidelines
  - Speak clearly & slowly
    - It is not necessary to yell into the VHF microphone
    - Talking too loud will distort & garble the message
  - Shield the microphone from the wind
  - Always be courteous
  - Save the friendly chit-chat for the rendezvous





#### Race Committee Communications

- Talk to your RC Team
  - Review your intentions for the race
    - Type of course: windward-leeward, triangle, etc.
    - Identify the weather & current predictions for the next several hours
    - Does anyone have thoughts/ideas on the race
  - Ensure everyone has a clear understanding of their job(s) & is ready to go into sequence
- Talk to the competitors
  - Provide the same information to everyone, or no one at all
  - State the race committee's intentions
    - "RC intends to go into sequence in approximately 3 minutes."
    - "The posted course is V-X-V-X."
    - "We are in postponement due to a large wind shift."
    - "We are moving to the area of \_\_\_\_\_."
  - Do NOT solicit course selection feedback from the competitors





- Ensure the rode is securely tied to both the mark and the anchor chain
  - Then, double-check your knots one more time
- Ensure the rode is neatly coiled & snag-free
   <u>BEFORE</u> you are ready to set it
  - Run the rode through your hands from one end to the other
- <u>ALWAYS</u> be careful to watch the rode in relation to the boat's propeller



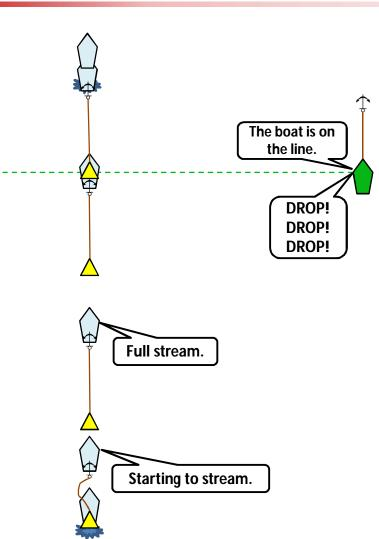


- Drop on a Spot Technique
  - Position the boat in the location where the mark is to be set
  - Slide the anchor & chain over the side, then pay out the rode until the anchor hits the bottom
    - Provide additional scope commensurate with the wind & sea state conditions
    - Don't just throw the anchor, rode, & mark overboard
  - Ensure the anchor is set on the bottom
    - Wait a minute or two to ensure the mark is not drifting
    - Take a GPS ping on the mark





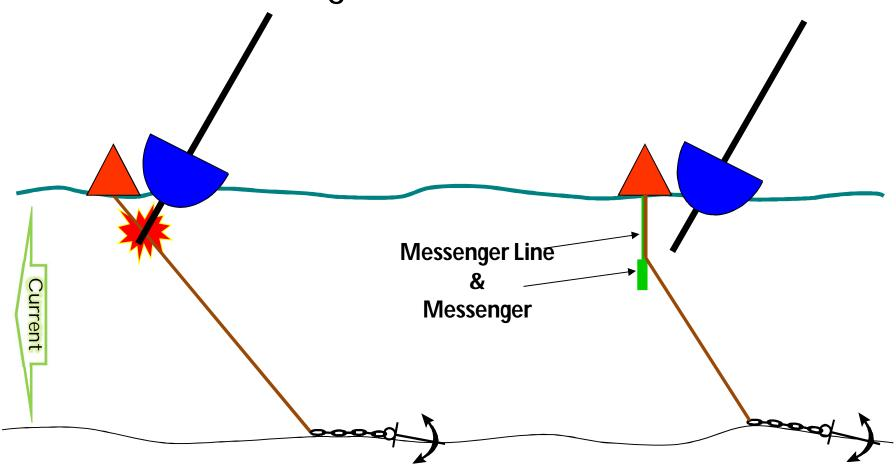
- Tow & Drop Technique
  - Requires another RC boat to sight the position
  - Requires extra care to ensure the rode does not tangle in the propeller
  - Ensure the anchor is set on the bottom
    - Wait a minute or two to ensure the mark is not drifting
    - Take a GPS ping on the mark







Use of a Messenger



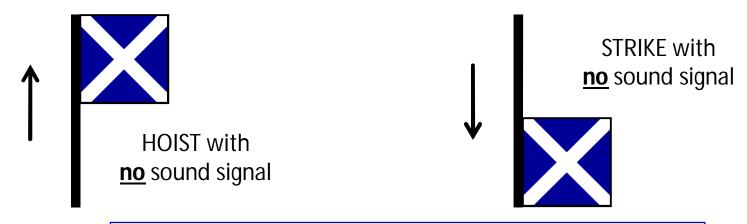
**SMSA Race Management Training** 





#### Missing Mark

- "If a mark is missing or out of position, the race committee shall, if possible,
  - (a) replace it in its correct position or substitute a new one of similar appearance, or
  - (b) substitute an object displaying flag M and make repetitive sound signals."



"The object displaying this signal replaces a missing mark."





#### **Missing Mark**

- The decision & ability to execute a Missing Mark signal includes several factors:
  - The willingness of the mark boat owner to place their boat in the thick of a rounding
  - Is the mark missing (deflated, punctured, cut rode) or is the ground tackle dragging along the bottom?
  - When it was noticed the mark was missing/out of position & the location of the approaching boats
- HINT: Provide sounds in groups of <u>4 or more</u> so they will not be confused with the "Shorten Course" or "Abandonment" signals





#### **Starting Penalties**

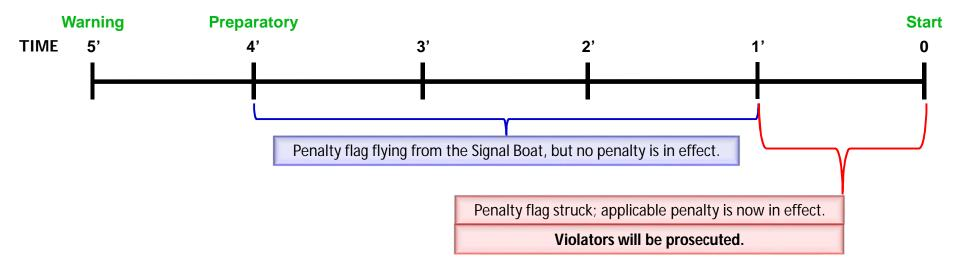
- Starting penalties are a means by which RC can assert some control & reduce the number of OCS violations
  - Overly aggressive fleets and/or classes
  - Wind and/or current conditions that could "push" a class through the start line
  - Reduce recalls & the associated time delay
- The use a penalty flag in a start sequence must be a well thought-out decision
- Penalty flags are typically invoked progressively following General Recall(s)





# **Starting Penalties**

- A penalty flag is flown in lieu of the preparatory
   "P" flag during the start sequence
- A boat is penalized if it violates the condition of the rule in the last minute before the start

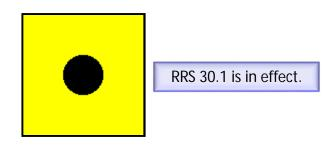






# Starting Penalties – "I" Flag


- AKA, the "Around an End Rule"
- If any part of a boat or her crew is on course side of the starting line, or its extensions, she shall sail from the course side across an extension to the pre-start side before starting



#### **Advanced Race Committee**

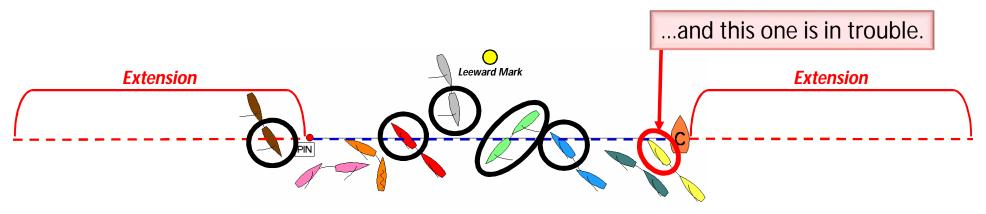


# Starting Penalties – "I" Flag





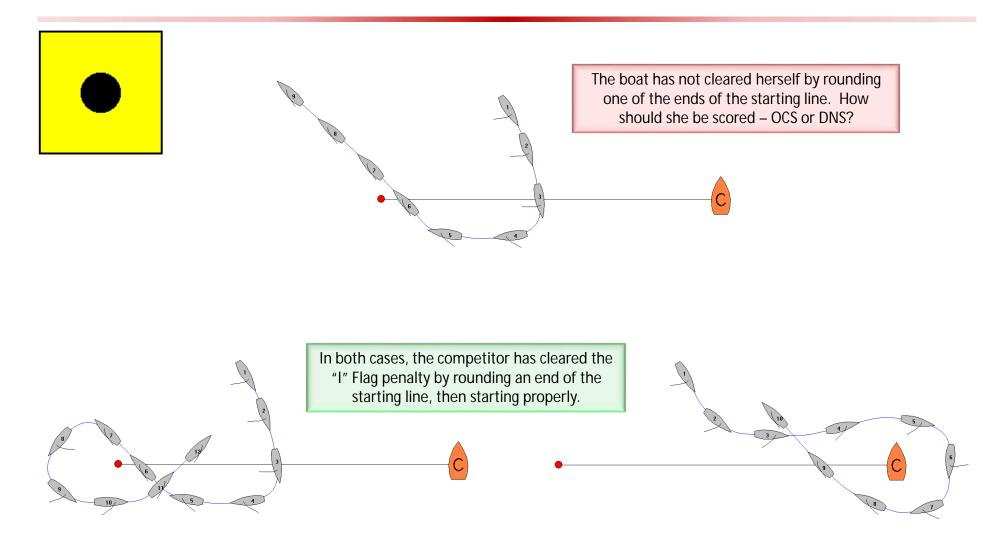
At <u>35</u> seconds before the start, who receives the "I" Flag penalty?







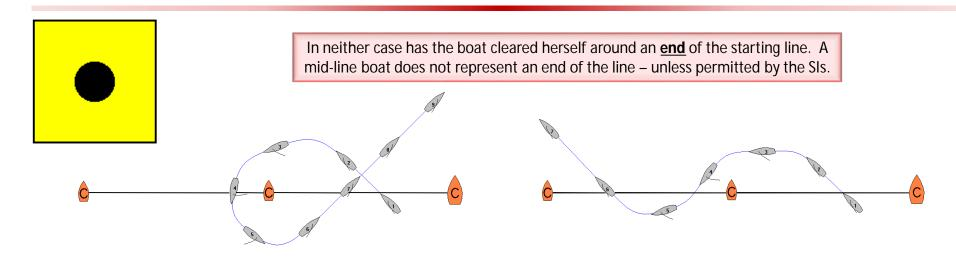
#### Starting Penalties – "I" Flag

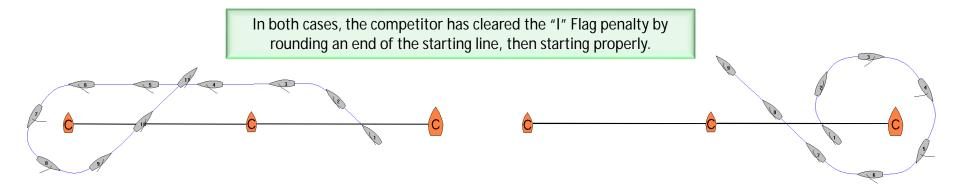






# Starting Penalties – "I" Flag



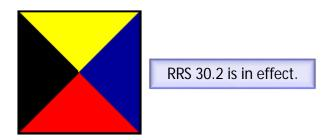






# Starting Penalties – "Z" Flag

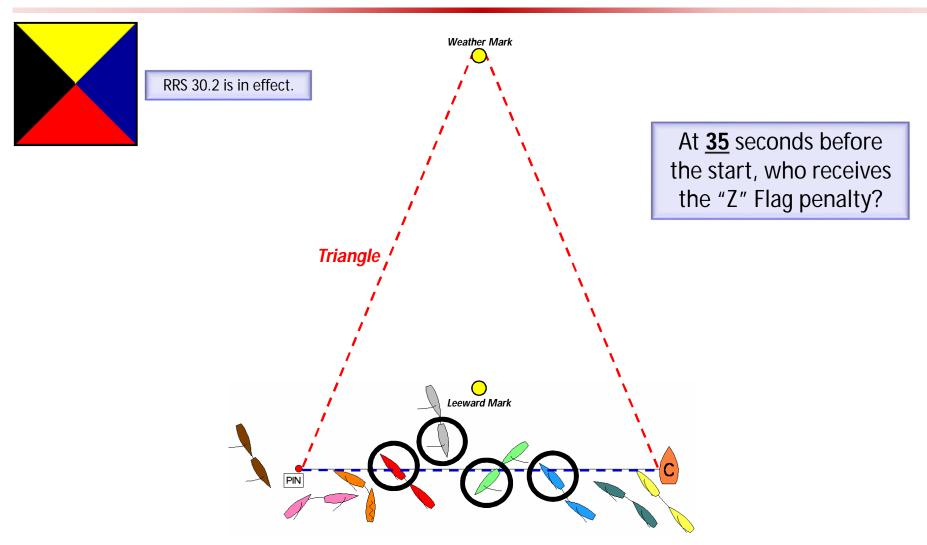
- AKA, the 20% Penalty
- If any part of a boat or her crew is in the triangle formed by the ends of the starting line and the first mark, she shall be assessed – without a hearing – a 20% scoring penalty
- The penalty holds, even if the race is restarted, resailed, or rescheduled
- The penalty will be erased if the race is postponed or abandoned before the start







# **Starting Penalties**

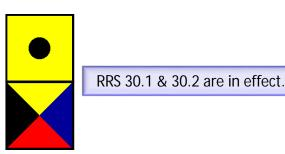






#### Starting Penalties – "I" over "Z"

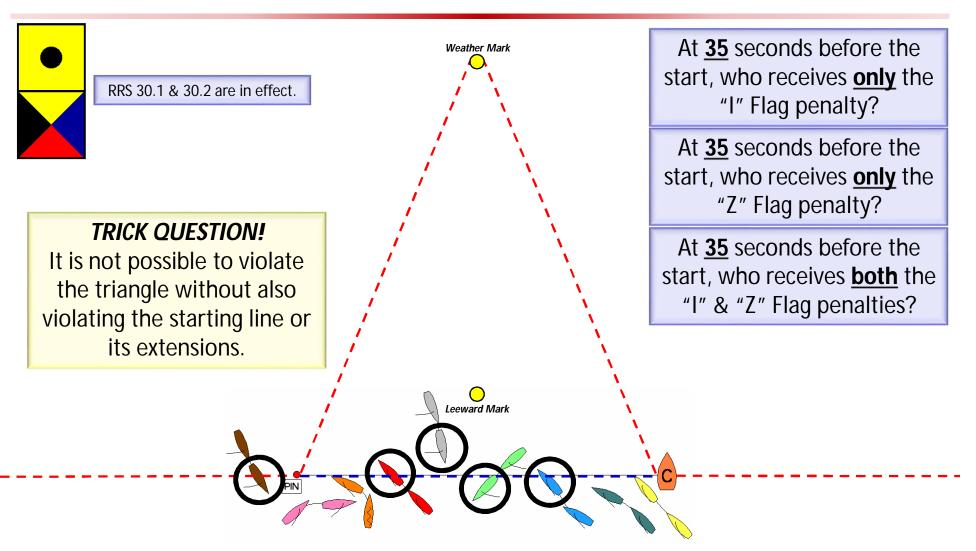
- Both the "I" & "Z" penalties apply
  - If any part of a boat or her crew is on course side of the starting line, or its extensions, she shall sail from the course side across an extension to the pre-start side before starting
  - If any part of a boat or her crew is in the triangle formed by the ends of the starting line and the first mark, she shall be assessed – without a hearing – a 20% scoring penalty
- The penalty holds, even if the race is restarted, resailed, or rescheduled
- The penalty will be erased if the race is postponed or abandoned before the start







#### **Starting Penalties**







#### Starting Penalties – Black Flag

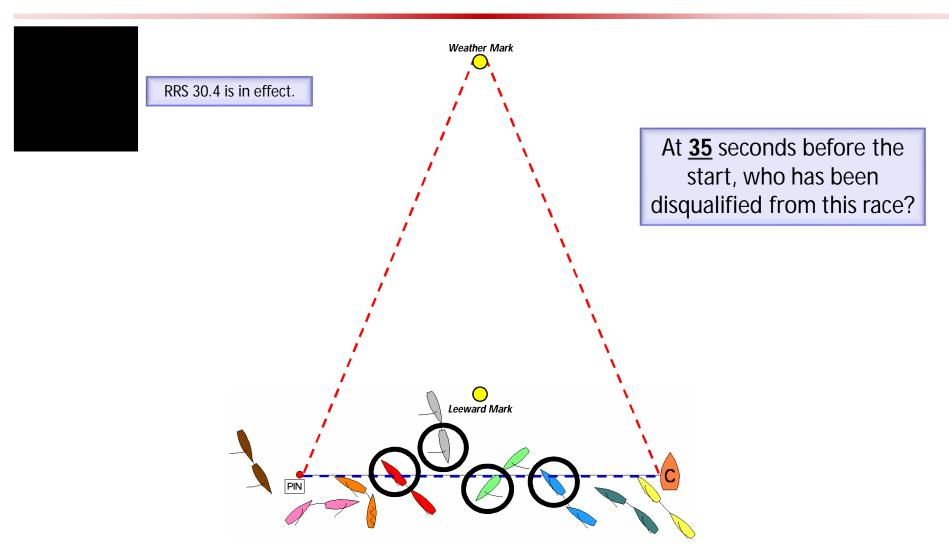
- Instant disqualification if any part of a boat or her crew impinge the triangle created by the ends of the starting line & the first mark of the course
  - No hearing is required
- The DSQ holds even if the race is restarted, resailed, or rescheduled
  - An offending boat shall not sail the race if there is a General Recall or the race is Abandoned after the Start
- The DSQ will be erased if the race is Postponed or Abandoned before the Start







# **Starting Penalties**








# Starting Penalties – U Flag

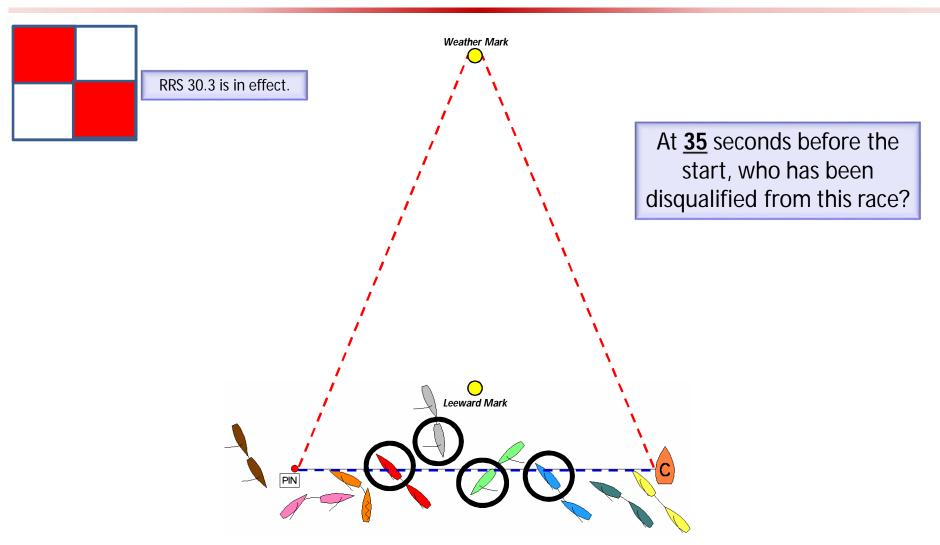
- Instant disqualification if any part of a boat or her crew impinge the triangle created by the ends of the starting line & the first mark of the course
  - No hearing is required
- The DSQ will be erased if the race is restarted, resailed, or rescheduled
- The DSQ will be erased if the race is Postponed or Abandoned before the Start







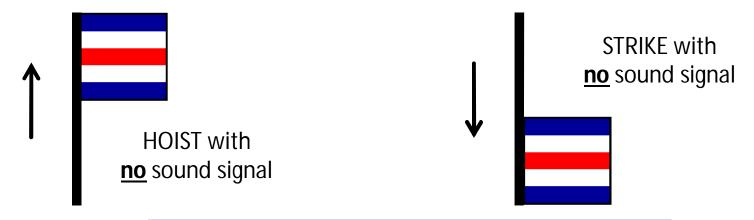
# **Starting Penalties**







- Conditions on the course warrant a change from what was originally posted
  - The wind has either shifted to the left or the right
    - The shift is not large enough to abandon the race
  - The wind has increased or decreased appreciably



"The position of the next mark has been changed."





- What can you change?
  - The bearing to the next mark
    - Shift the bearing to the next mark to the left or right
  - The distance to the next mark
    - Increase or decrease the leg length
  - The bearing and distance to the next mark
    - Shift the bearing and adjust the leg length simultaneously
  - You can not change the number of legs from what was originally posted





#### Requirements

- A course change <u>MUST</u> be signaled before boats begin sailing the next leg of the course
- Repetitive sound signals with an air horn or whistle should be used to draw attention to the signal information
- The new mark does not have to be in the water when the change is signaled

HINT: Provide sounds in groups of <u>4 or more</u> so they will not be confused with the "Shorten Course" or "Abandonment" signals.





Bad position.
Boats will
round before
receiving the
change signal.



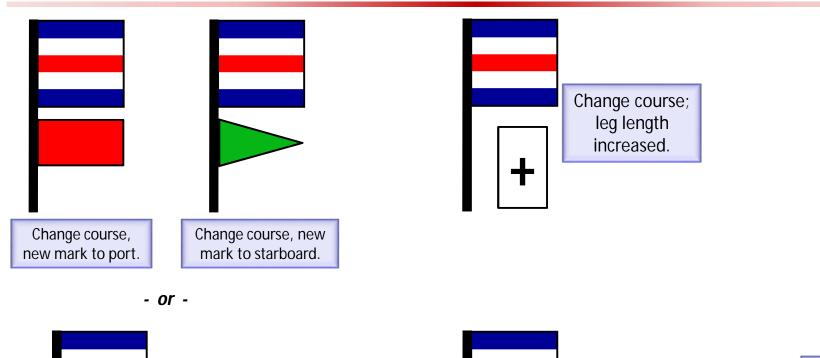




Good position. Signal will be made BEFORE boats round the mark.








Change course, new mark on bearing 250°; leg length increased.

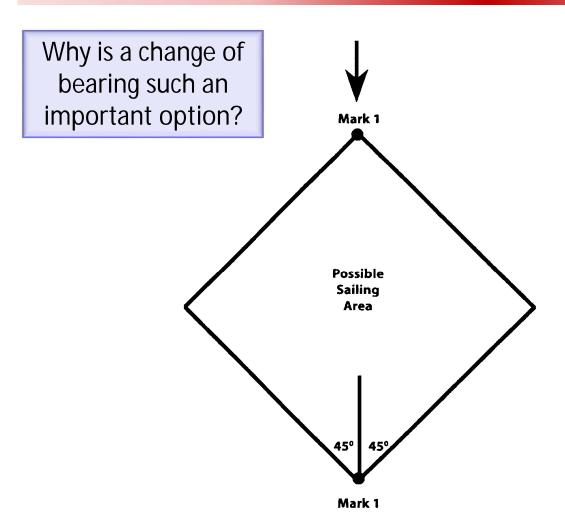


bearing 250°.













#### **Scenarios**

- You witness a competitor definitively hit the leeward mark.
  - What does the RRS say?
  - What do you do?
- A competitor snags the weather mark anchor rode, with 4 boats close behind, ready to round the mark.
  - What does the RRS say?
  - What do you do?
- After the "Z" flag is dropped a competitor is identified by the line sighter as "in the triangle." After the race is over & the results are posted, another competitor claims they - & not the other boat – where the offender.
  - What does the RRS say?
  - What do you do?





#### For More Information

- Racing Rules of Sailing, 2017-2020
- SMSA Race Circular
- SMSA Race Chair
- US Sailing
  - Basic Race Management Course
    - 1-day event
    - A very valuable course, even if you do not seek to become a certified Race Officer
    - http://ussailing.org/
  - Race Management Handbook